10. Waste Collection

Disposal of waste at collection stations

Drop off your waste at designated collection stations on collection days between sunrise and 8:30 am. Collection stations are located at street or apartment corners. Seldom are there any sign or markings, so please ask your neighbors.

Waste collection dates differ depending on where you live and what type of waste is to be collected. Please check with your local Clean Calendar for collection schedules. Clean Calendars are available at the Toyohashi City Hall Citizens Registry Division window (1st floor) when processing your alien registration card. Clean Calendars and Waste Guide Books are also available at the Enrironmental Measures Division Division (5th floor) TEL : 0532-51-2399. Put your waste in transparent or semi-transparent bags. (You may use vinyl bags obtained at super-markets as long as they are transparent or semi-transparent.)

Take measures to prevent waste from blowing away on plastic (resource) collection days.

Broken glass, etc. should be placed in cardboard boxes and labeled before disposal.

Return medical waste to hospitals, drugstore, etc.

Fabrics are easily damaged by rain. Please avoid putting fabric waste out in the rain.

How to sort your waste

Please also refer to the Clean Calendar and Waste Guide Book.

a) Burnable Waste (twice a week) (MOYASU GOMI)

Raw garbage, wood waste, leather products, and non-recyclable waste paper

- Drain off the liquid from kitchen waste.
- Dispose of oil after it has hardened or has been absorbed into paper.
- Remove human waste from diapers.

b) Plastic Waste (every Wednesday)(PURASUTIKKU GOMI)

Wrapping, rice bags, outer bags of candy or biscuits, plastic food containers, egg containers, etc. Sort all products marked with the mark shown on the right as plastic waste, except for PET bottles. (exclude impact absorbing materials for electronic products and thermal insulation materials such as Styrofoam)



Wash away all leftovers from containers and bottles.

Sort plastic into Crushable Waste if it has any metal, paper or wood parts.

c) Crushable Waste (once a month)(KOWASU GOMI)

Electric, gas and oil appliances

 Electric bulbs (incandescent lamp), mercury-free dry batteries, toys, umbrellas, cassette tapes, video tapes, clocks, radios, digital thermometers, toasters, pots, driers, disposal body warmers, rubber boots, stuffed dolls, mirrors, metals which cannot fit in the trash box for bottles and cans, and electric appliances not categorized as Bulky Waste.

d)Bulky Waste (Door to door collection with charge)(OOKINA GOMI)

- Specific items: microwaves, carpets, futon/blankets, beds, desks, chairs, bikes, furniture, etc.

Electric, gas, or oil burning appliances which are 60cm or longer on one side and all appliances which are 120 cm or longer on one side.

Sort smaller waste as Crushable Waste.

Bulky Waste (door to door collection with charge)

- Apply at least 1 week before your desired collection date.
- TEL: 0532-69-0530 (will accept up to 5 items for collection per household per month)
 Purchase a Bulky Waste Seal, which are available at a limited number of stores with a value equivalent to the required fees, write your name on it, and stick it onto the Bulky Waste.
- If you deliver your Bulky Waste directly to the recycling center, it is free of charge. Receiving Days: Weekdays, Sundays (Apply in advance for Sunday Drop offs)

Waste cannot be brought in on Saturdays, holidays, and New Year's holidays. Receiving Hours: 9 am $\,\sim\,$ noon, 1 pm $\,\sim\,$ 4 pm

Receiving Facility: Recycling Center (Shigenka Center) TEL : 0532-46-5304 530 Nishi, Hoei-cho, Toyohashi

However, 4 major household appliances (TVs, refrigerators and freezers, washing machines, air conditioners) and personal computers will not be accepted.

The actual owner must come and bring identification that will verify name and address.

For disposal of the 4 major household appliance, refer to p.53 For disposal of personal computers, refer to p.51 $\,$

e) Hazardous Waste (Once a month)(YUGAI GOMI)

Fluorescent tubes, thermometers/dry batteries with mercury, lighters, aerosol cans, etc.

- Separate waste by "fluorescent tubes, thermometers/dry batteries with mercury" and "aerosol cans, cooking gas cassettes, gas lighters, needles, razors, etc." in different transparent or semi-transparent bags.
- Dry batteries and mercury-free digital thermometers should be sorted as Crushable Waste.
- Please return nickel-cadmium batteries to stores for disposal.

f) Recyclable Waste(SHIGEN GOMI)

Put bottles and cans into " Bin / Can Boxes."

- Sort paint cans and bottles caps as Crushable Waste.
- Please rinse the inside of bottles and cans. Do not crush the cans.

Newspapers, magazines, leaflets, cardboard, milk cartons, etc. should be bundled separately.

- Please take advantage of local collection drives (Haihin Kaishu).
- You may take this waste directly to an environmental center or recycle stations. (Jusco Toyohashi-Minami, Apita) or at the waste paper recycling yard.

Clothes (once a month) all types of clothing, sheets, curtains, etc.

- Dispose clothes at the collecting station on "Hazardous/Clothing" days (once a month). Clothes must be sorted into separate bags from fluorescent tubes and aerosol cans. Do not get them wet.
- Sort dirty or wet clothing as Burnable Waste.
- For clothing, take advantage of local collection drives (Haihin Kaisyu), environmental center, or recycle stations (Jusco Toyohashi-Minami, Apita).

PET Bottles (Beverages, soy sauce, and alcoholic beverages)

- PET bottles are recycled by sorting into appropriate "Senyo Kaishu Yoki" collection boxes at supermarkets and community halls.

Limited to bottles marked with this sign. Sort plastic caps and bottles without this mark as Plastic Waste.

<Directions for disposing of PET bottles>

1 Remove the caps.

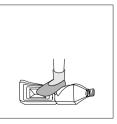




2. Rinse the inside.



3. Flatten with your feet.



g)Land-fill Waste (once a month)(UMERU GOMI)

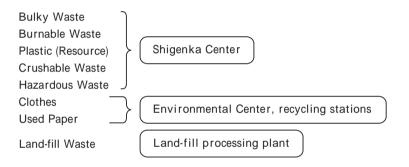
- Rice bowls, plates, concrete, glass, ashtrays etc.

Waste That Cannot Be Disposed of At Collection Stations Difficult to Dispose of Items (waste that the city cannot dispose of) Tires, batteries, fire extinguishers, propane gas canisters, waste oil, kerosene, paints, paint thinner, agricultural chemicals, deadly poisons, motorcycles, pianos and boats To dispose items mentioned above, consult with the store where you purchased these items.

Large Volume Waste (general household)

In the case of waste generated in large quantities, as when moving, engaging in a major cleanup or when trimming the lawn and garden, etc., be sure to sort everything out, then transport the waste to the city's facilities yourself.

Wood scraps (cuttings from the garden and lumber, etc.) are not classified as bulky waste. If you bring them in yourself, cut them so that their maximum length is 120cm or less and maximum diameter is 30cm or less.



Business Related Waste

Disposal of waste generated from business activities is the responsibility of each individual business. For that reason, paper waste, wood waste, textile waste, food waste, etc. from stores, offices, restaurants, farms cannot be disposed of at regional collection stations. Either haul waste to the Shigenka Center after obtaining a disposal permit at the Waste Management Division (TEL 0532-51-2410) or entrust the processing of wastes to a private waste processing company.

Let's promote waste reduction and recycling

Let's use simple packing and sale by measure.

Let's make the most use of collection for plastic tray at stores.

When you go shopping, bring your own bags and try not to use plastic bags.

Utilize recycled products and flea markets.

Choose refillable products and environment-friendly products.

Disposal of Personal Computers

Home personal computers are recycled by the various PC manufacturers.

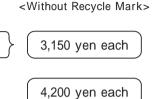
Requires recovery and recycle fee. (Same fee whether brought in or collected at the door)

<Object>

- Desktop Personal Computer Unit
- Notebook PC
- PC with Liquid Crystal Display (LCD) or Integrated LCD
- · PC with CRT Display or Integrated CRT Display

These are the fees (tax included) publicly announced by major PC manufacturers.

Products with PC recycle marks are collected for free.





<How to Dispose Your PC>

Request for PC disposal to respective manufacturer.

Receive bill requesting payment of recycling and resource recovery fee.

Pay fee through a post office, bank, convenience store, etc.

Receive a "YU" pack slip from manufacturer.

Bring the "YU" pack slip and your PC to a post office. Or request for pick up. PC delivered to a resource recovery facility by Japan Post.

Collection of PCs vary with each manufacturer and sales outlet, so confirm it by checking the website or other publicly available information listed below. PCs that no manufacturer can collect, such as personally built PCs, PCs built by manufacturers who have claimed bankruptcy, imported PCs, may be collected.

Japan Electronic Information Technology Association (JEITA) PC 3R Promotion Office URL : http://www.pc3r.jp TEL : 03-5282-7685 FAX : 03-3233-6091



Disposal of the 4 Major Household Appliances

The following 4 major household appliances are recycled by their respective manufacturers.

